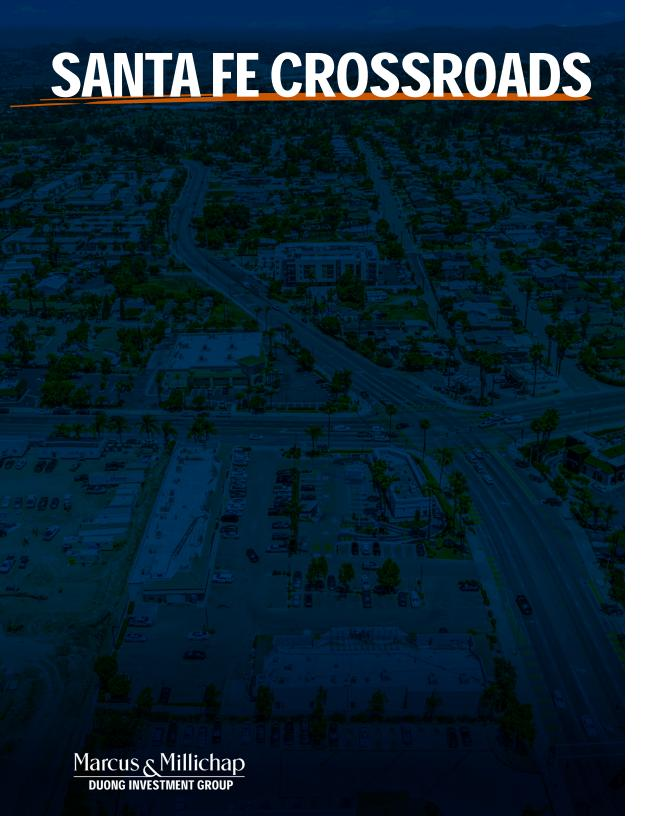
SANTA FE CROSSROADS









Exclusively Listed By

RON DUONG

Senior Managing Director Investments Senior Director, National Retail Group (949) 350-5431 call/text ron.duong@marcusmillichap.com License: CA 01438643

Broker Of Record

TONY SOLOMON

License: CA 01238010 23975 Park Sorrento, Suite 400 Calabasas, CA 91302

INVESTMENT OVERVIEW

Investment Highlights



Rare Southern California Shopping Center | Prime Infill Location on a Major Commercial Corridor with High Barriers to Entry



Signalized, Corner Location at the Intersection of N. Santa Fe Avenue and W. Bobier Drive (Traffic Counts Exceed 40,100 Cars Per Day)



The City of Vista is Undergoing Rapid Development and Growth I Centrally Located Between San Diego, Orange County, and the Inland Empire

Prime Retail Location with Long-Term Stability

- Staggered Lease Expirations & Built-In Annual Increases Ensure Strong and Consistent Cash Flow Growth
- ▶ Proven Tenant Commitment 63% of the Gross Leasable Area Has Been Occupied by Long-Term Tenants for 15+ Years (42% for 20+ Years)
- Immediate Freeway Access Just 2 Miles from CA Route 78, Providing Quick Connectivity to Interstate 5 and 15 Freeways Serving San Diego, Orange County, and the Inland Empire

Strong Real Estate Fundamentals

- The Subject Property Features a McDonald's Outparcel (NAP), Which Drives Additional Traffic to This Corner of the Intersection | Strong Credit Tenant Presence – Surrounded by Stater Bros., CVS, AutoZone, and More
- Excellent Demographics Population Exceeds 239,000 Residents and Average Household Income Exceeds \$124,000 Within Five Miles
- Strategic Vista Location Undergoing Transformation the Area is Experiencing Rapid Redevelopment and Residential Growth, Including:
 - Persea Luxury Apartments (305 Units Constructed in 2021), Located Less Than 1/2 Mile from the Subject Property
 - A Major Redevelopment is Underway at the Adjacent Bobier Elementary, Enhancing Community Appeal and Foot Traffic
 - Over 100 New Residential Units Are Being Developed Within a One-Mile Radius of the Subject Property, Supporting Long-Term Consumer Demand













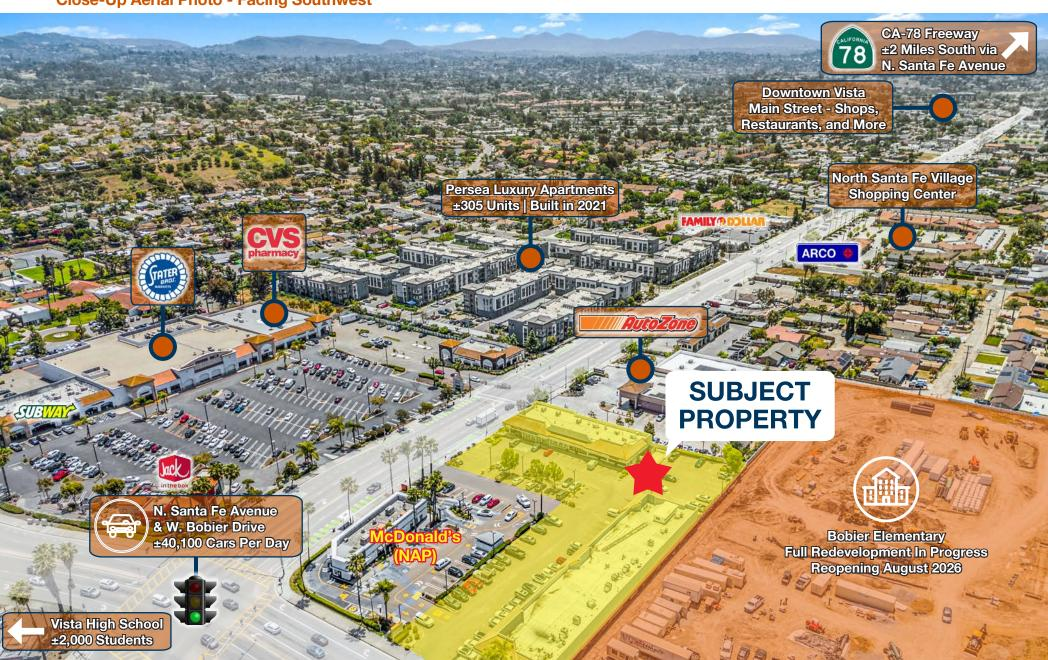
INVESTMENT OVERVIEW

Aerial Photo



INVESTMENT OVERVIEW

Close-Up Aerial Photo - Facing Southwest







FINANCIAL ANALYSIS

Offering Summary

Property Name	Santa Fe Crossroads			
Property Address	1450 N. Santa Fe Avenue Vista, CA 92803			
Assessor's Parcel Number	161-053-18			
Current Occupancy	97%			
Year Built	1987			
Gross Leasable Area (GLA)	±19,730 Square Feet			
Lot Size	±1.65 AC (±71,874 Square Feet)			

Pricing

Price	\$8,975,000
Cap Rate	6.05%
Price/SF	\$454.89

Financing Quote (as of May 2025)

% Down / Down Payment	41% / \$3,675,000
Loan-to-Value / Loan Amount	59% / \$5,300,000
Interest Rate	6.05%
Loan Program	Interest Only, 3-Year Fixed, 10-Year Term 27-Year Amortization following the fixed period.

Financing Notes:

- ► Financing with 30-year amortization is also available.
 - Loan Amount: \$5,500,000 | Interest Rate: 6.05%
 - Program: 3-Year Fixed, 10-Year Term
- ▶ Financing quotes are time sensitive and subject to change.
- ► Please contact Agent for more details.

Annualized Operating Data	Current
Gross Potential Rent	\$551,932
Expense Reimbursements	\$254,161
Effective Gross Income	\$806,094
Less Expenses	(\$258,096)
Net Operating Income	\$543,343
Debt Service	(\$320,650)
Cash Flow After Debt Service	\$222,693
Cash on Cash Return	6.06%

Expenses	Current
Property Tax (1.0863%)	\$97,496
Tax Special Assessments	\$34,588
Insurance	\$43,914
CAM-Service Contracts	\$15,921
CAM-Repairs & Maintenance	\$7,081
CAM-Utilities/Misc	\$41,674
Property Management	\$22,077
Total Expenses	\$262,751
Expenses/SF/Year	\$13.32

FINANCIAL ANALYSIS

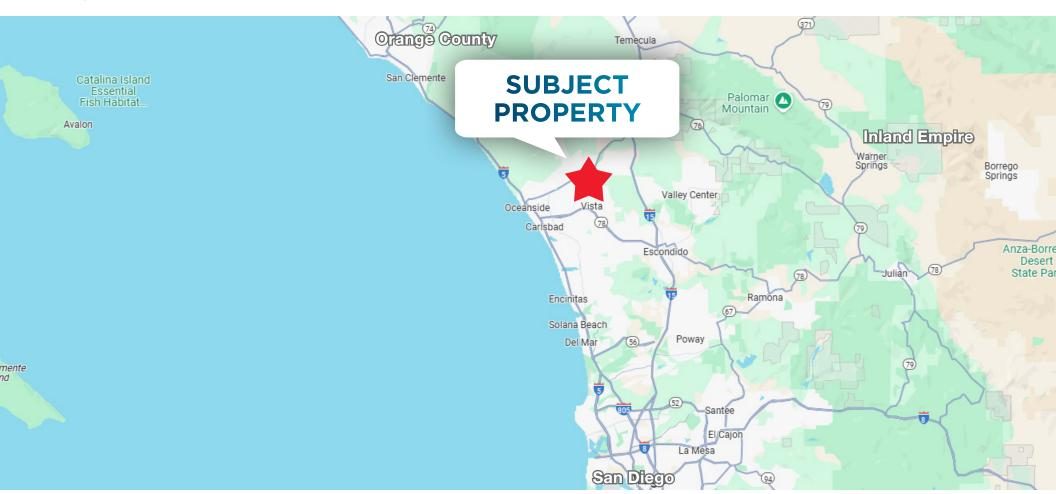
Rent Roll - As of January 2026

Suite	Tenant Name	GLA	% of GLA	Tenancy	Expires	Current Monthly Rent	Current Rent/SF/Mo	Lease Type	Increases	Options
A&C	Western Dental	4,225	21.41%	±6 Years	11/30/2028	\$7,886.67	\$1.87	NNN	Fixed Increases Next @ Options	Four, Five-Year @ Fixed Increases
E	TJ Birrieria 30	1,200	6.08%	±15 Years	06/30/2027	\$2,908.31	\$2.42	NNN	Fixed Increase Next \$2,995.56	One, Five-Year @ CPI
G	Santa Fe Cleaners	1,200	6.08%	±23 Years	01/31/2028	\$3,099.28	\$2.58	NNN	3% Annual	None
ı	Danish & Donut	1,150	5.83%	±25 Years	12/31/2029	\$3,330.92	\$2.90	NNN	3% Annual	One, Five-Year @ 3% Annual
K&M	La Favorita Market	2,950	14.95%	±18 Years	10/31/2035	\$8,001.51	\$2.71	NNN	3% Annual	One, Five-Year @ 3% Annual
N	Don Roberto Jewelers, Inc.	1,200	6.08%	±1 Year	11/30/2032	\$2,950.36	\$2.46	NNN	3% Annual	One, Five-Year @FMV
0	Vacant	645	3.27%	N/A	N/A	\$0.00	\$0.00	Vacant	N/A	N/A
Р	Golden Nails	500	2.53%	±25 Years	05/31/2028	\$973.88	\$1.95	NNN	4% Annual	One, Five-Year @ FMV
R	Carnitas el Bajio 2	655	3.32%	±22 Years	07/31/2027	\$2,145.78	\$3.28	NNN	4% Annual	None
S	Botanica Oshun	600	3.04%	±20 Years	09/30/2027	\$1,699.52	\$2.83	NNN	3% Annual	None
T	New Restaurant (Seller Leaseback)	1,150	5.83%	N/A	5 Years After COE	\$2,300.00	\$2.00	NNN	2% Annual	One, Five-Year @ 2% Annual
U	Los Panchos Barber Shop	805	4.08%	±29 Years	10/31/2025	\$2,519.68	\$3.13	NNN	None	One, Five-Year @ FMV
Υ	Coyote Café	3,450	17.49%	±35 Years	11/30/2029	\$7,107.00	\$2.06	NNN	3% Annual	One, Five-Year @ 3% Annual
0	T-Mobile Cell Site	0	0.00%	±29 Years	11/30/2027	\$1,071.46	N/A	Gross	2% Annual	Nine, One-Year
# of Tenants:	Total Available: Total Occupied:	645 SF 19,085 SF	3% 97%		Monthly: Annual:	\$45,994 \$551,932	Average: \$2.35/SF			



MARKET OVERVIEW

Regional Map





±40,100

CARS PER DAY AT THE SANTA FE/BOBIER INTERSECTION



±45 MILES

TO SAN DIEGO **INTERNATIONAL AIRPORT (SAN)**



±35 MILES

VIA INTERSTATE 5 TO ORANGE COUNTY



±2 MILES

FROM CA-78 **FREEWAY**









MARKET OVERVIEW

The City Of Vista, CA



Vista, California, situated in northern San Diego County, is emerging as a dynamic hub for commercial real estate investment. With a population nearing 100,000, Vista offers a blend of suburban charm and urban amenities, making it attractive for businesses and investors alike.

The city's strategic location, just seven miles inland from the Pacific Ocean, provides easy access to major transportation routes and neighboring economic centers.

Recent years have seen significant development in Vista's commercial sector. Additionally, the city's commitment to infrastructure improvements, such as the \$1.9 million landscaping enhancement at the State Route 78 Vista Village interchange, underscores its dedication to economic growth and aesthetic appeal .

The city's diversified economy, bolstered by sectors like biotechnology and manufacturing, provides a stable foundation for commercial real estate ventures. Moreover, Vista's proactive economic development initiatives, including support for local businesses and sustainable practices, enhance its investment appeal.

In summary, Vista's strategic location, ongoing developments, and supportive economic environment position it as a promising destination for commercial real estate investors seeking growth opportunities in Southern California.







Demographics

Income & Economics	1-Mile	3-Mile	5-Mile					
Average Household Income	\$101,189	\$122,703	\$124,164					
Average Household Retail Expenditure	\$238,670	\$262,849	\$261,112					
2024 Daytime Population	18,256	80,907	199,076					
Population								
2029 Population	27,766	115,843	242,099					
2024 Population	27,564	114,624	239,517					
2010 Population	27,533	112,490	230,453					
Households								
2029 Households	8,044	38,542	84,823					
2024 Households	7,963	38,110	83,870					
2010 Households	7,855	37,515	82,560					





SANTA FE CROSSROADS

Exclusively Listed By

RON DUONG

Senior Managing Director Investments Senior Director, National Retail Group (949) 350-5431 call/text ron.duong@marcusmillichap.com Lic. CA 01438643

Broker Of Record

TONY SOLOMON

License: CA 01238010 23975 Park Sorrento, Suite 400 Calabasas, CA 91302

Marcus & Millichap

DUONG INVESTMENT GROUP

19800 MacArthur Boulevard, Suite 150, Irvine, CA 92612 / www.marcusmillichap.com

©2025 Marcus & Millichap. All rights reserved. The material in this presentation has been prepared solely for information purposes, and is strictly confidential. Any disclosure, use, copying or circulation of this presentation (or the information contained within it) is strictly prohibited, unless you have obtained Marcus & Millichap's prior written consent. The views expressed in this presentation are the views of the author and do not necessarily reflect the views of Marcus & Millichap. Neither this presentation nor any part of it shall form the basis of, or be relied upon in connection with any offer, or act as an inducement to enter into any contract or commitment whatsoever. NO REPRESENTATION OR WARRANTY IS GIVEN, EXPRESS OR IMPLIED, AS TO THE ACCURACY OF THE INFORMATION CONTAINED WITHIN THIS PRESENTATION. AND MARCUS & MILLICHAP IS UNDER NO OBLIGATION TO SUBSEQUENTLY CORRECT IT IN THE EVENT OF ERRORS.